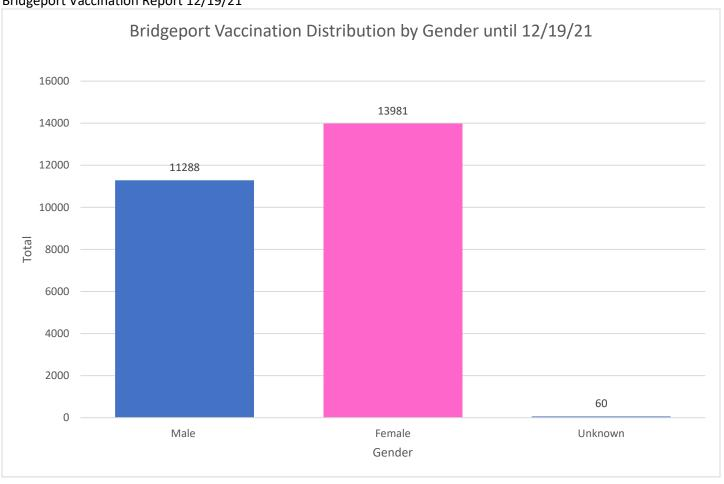
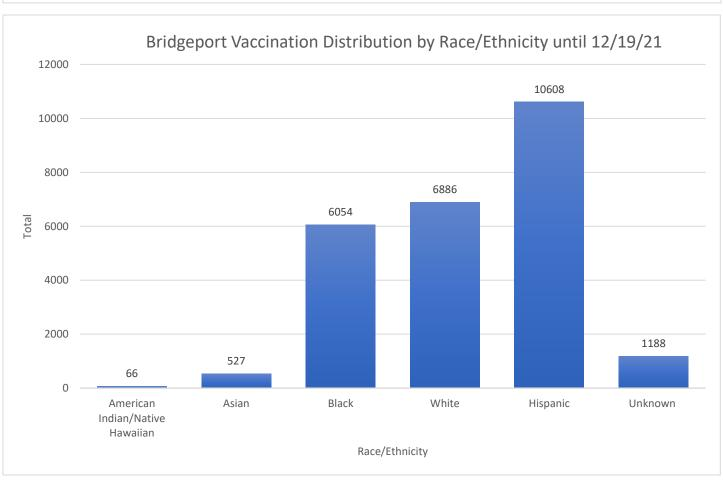
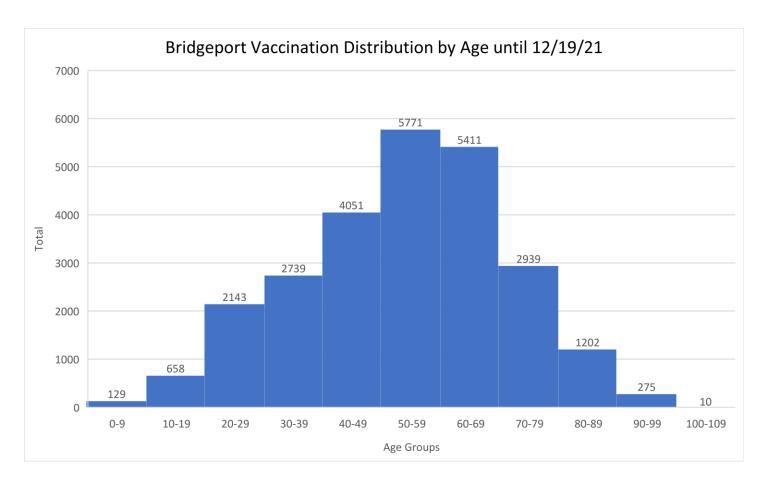
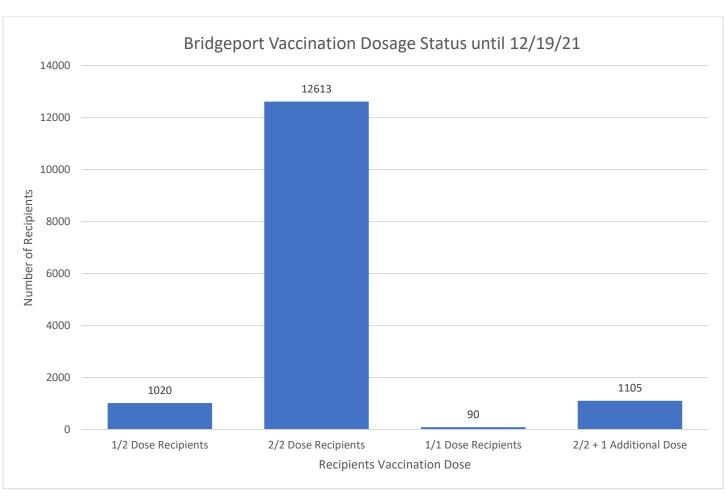
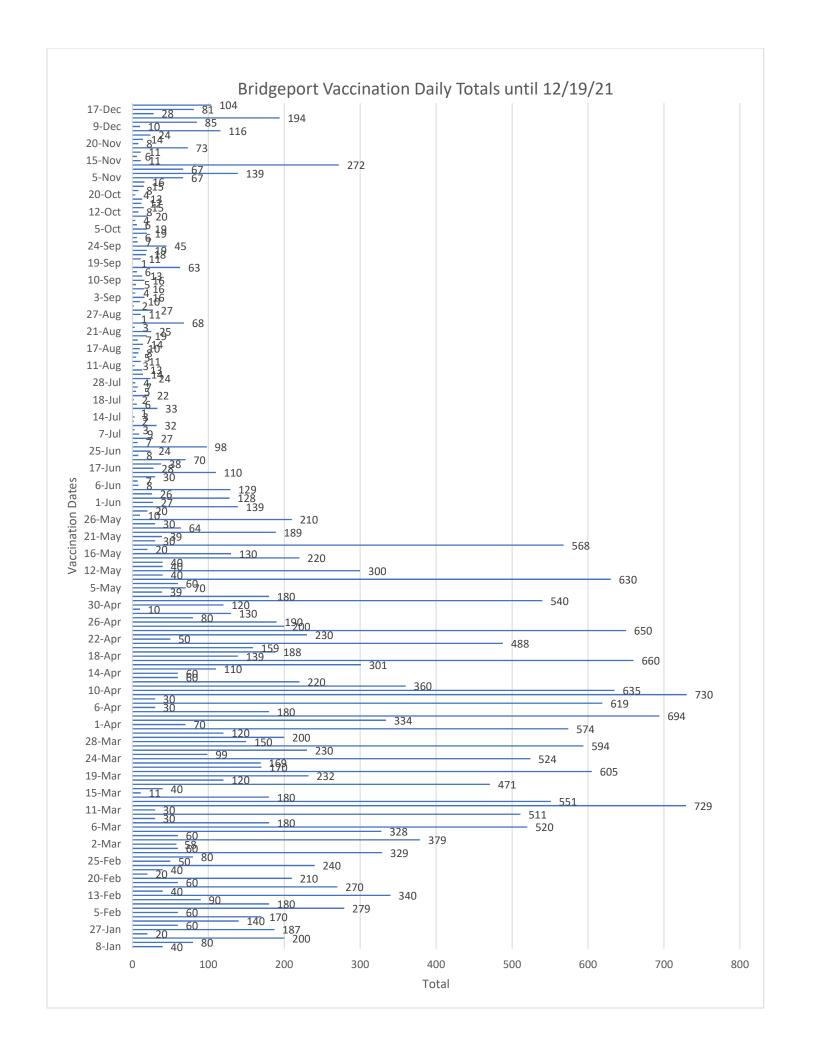
Bridgeport Vaccination Report 12/19/21











## **Bridgeport Vaccination Total by State**

State	Total Number of Vaccines
Connecticut	25188
New York	62
Massachusetts	16
New Jersey	24
Rhode Island	2
Other	37

## **Bridgeport Vaccination by Cities within Connecticut**

City/Town	Total Number of Vaccines
Ansonia	131
Beacon Falls	18
Berlin	1
Bethany	10
Bethel	20
Bethlehem	2
Bloomfield	2
Branford	28
Bridgeport	19423
Bristol	5
Brookfield	7
Cheshire	15
Clinton	5
Coventry	2
Cromwell	1
Danbury	28
Darien	14
Derby	77
East Berlin	2
East Hampton	3
East Hartford	3
East Haven	26
Easton	77
Enfield	1
Fairfield	755
Glastonbury	6
Goshen	2
Greenwich	5
Guilford	9
Hamden	109
Hartford	12
Huntington	7
Killingworth	2
Litchfield	2
Madison	4

Manchastar	2
Manchester Meriden	25
Middlebury	7
Middlefield	2
Middletown	5
Milford	441
Monroe	196
Naugatuck	131
New Britain	7
New Canaan	6
New Fairfield	11
New Haven	132
New London	4
New Milford	9
New Preston	
	2
Newington	3
Newtown	29
Niantic	4
North Branford	6
North Haven	20
Northford	8
Norwalk	159
Oakville	6
Old Greenwich	5
Old Lyme	2
Orange	67
Oxford	75
Pawcatuck	2
Plainville	2
Plantsville	2
Prospect	6
Redding	2
Ridgefield	7
Riverside	2
Sandy Hook	17
Seymour	71
Shelton	436
Simsbury	1
South Windsor	6
Southbury	18
Southington	3
Southport	21
Stamford	110
Stratford	1152
Suffield	2
Thomaston	5
Torrington	12
Trumbull	672
Wallingford	28

Waterbury	87
Watertown	12
West Cornwall	2
West Hartford	13
West Haven	154
Weston	23
Westport	75
Wilton	20
Windsor	9
Winsted	2
Wolcott	2
Woodbridge	22
Woodbury	7
Wethersfield	2
South Glastonbury	1
Flushing	1
Portland	1

## **Bridgeport Vaccination Distribution by Zip codes**

Zip code	<b>Total Number of Vaccines</b>
06604	3506
06605	2642
06606	6762
06607	816
06608	2585
06610	3112

## **Summary:**

As of 12/19/21, the total vaccines administered by Bridgeport Health Department is 25,329.

As of 12/19/21, the total number of individuals vaccinated by Bridgeport Health Department is 13,723.

Total males that received at least one dose of COVID-19 vaccine is 11,288.

Total females that received at least one dose of COVID-19 vaccine is 13,981.

As of 12/19/21, the total vaccine dosages administered to the residents of Bridgeport by Bridgeport Health Department is 19,423.

Females continue to outpace their male counterpart in vaccination by about two thousand and five hundred doses.

Hispanics being the largest demographic in Bridgeport are leading the vaccination as expected.

The age group 50-59 years old is the highest in vaccination count closely followed by 60-69 years old age group.

The population of Bridgeport's median age is 34 years, but the vaccination distribution shows younger population lagging. Vaccination effort needs to be focused on young adults.

So far, only 23.90% of vaccine dosage has gone to African Americans while they represent 35% of Bridgeport population. While, Hispanics have received 41.88% of vaccine dosage and they represent 41% of the Bridgeport population. Similarly, Whites have received 27.19% of vaccine dosage and Whites comprise 20% of Bridgeport population.

According to CT DPH, Bridgeport's vaccination-initiated count is 94,413 which is 65.38%; fully vaccination count is 83,36 which is 57.73%.	50