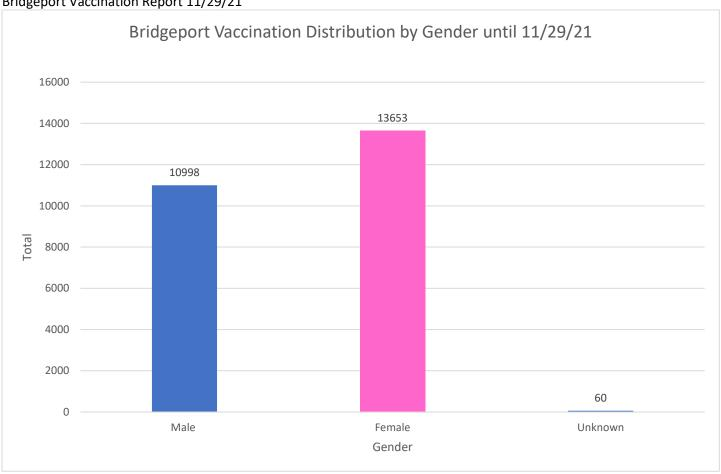
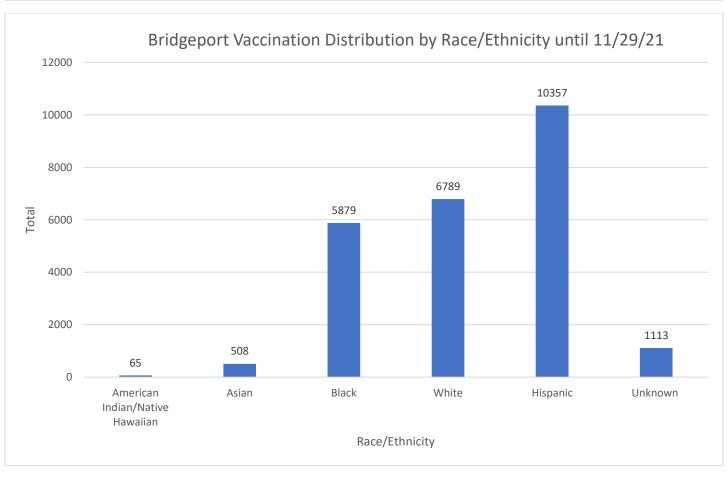
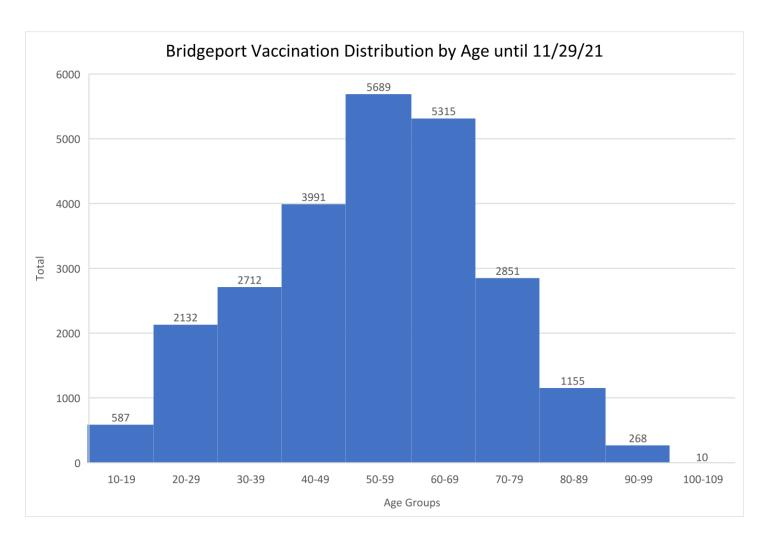
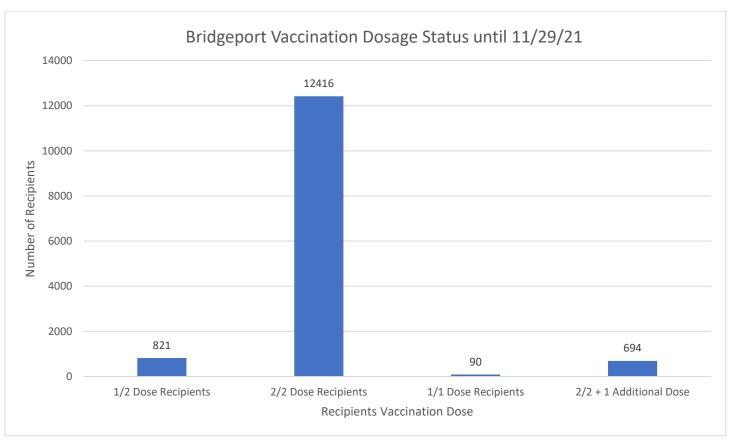
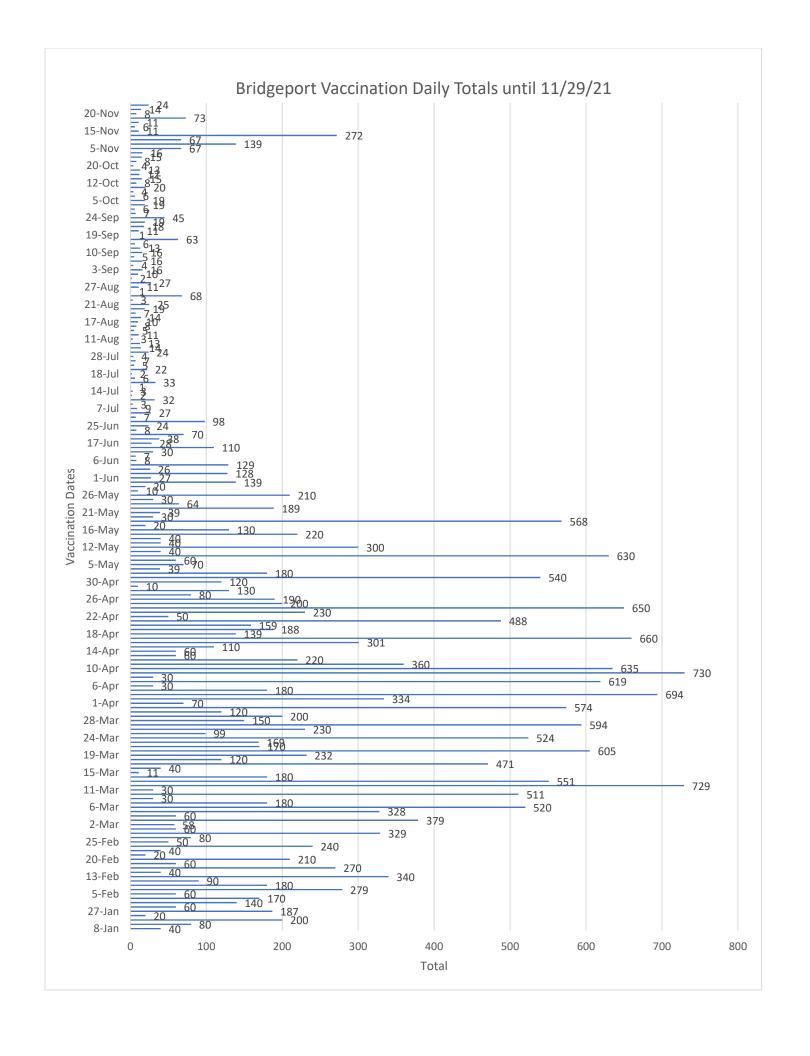
Bridgeport Vaccination Report 11/29/21











## **Bridgeport Vaccination Total by State**

State	Total Number of Vaccines
Connecticut	24571
New York	62
Massachusetts	16
New Jersey	24
Rhode Island	2
Other	36

## **Bridgeport Vaccination by Cities within Connecticut**

City/Town	<b>Total Number of Vaccines</b>
Ansonia	121
Beacon Falls	18
Berlin	1
Bethany	10
Bethel	19
Bethlehem	2
Bloomfield	2
Branford	28
Bridgeport	18893
Bristol	5
Brookfield	7
Cheshire	15
Clinton	5
Coventry	2
Cromwell	1
Danbury	28
Darien	14
Derby	74
East Berlin	2
East Hampton	3
East Hartford	3
East Haven	26
Easton	76
Enfield	1
Fairfield	745
Glastonbury	6
Goshen	2
Greenwich	5
Guilford	9
Hamden	109
Hartford	12
Huntington	7
Killingworth	2
Litchfield	2
Madison	4

Manchester	2
Meriden	25
Middlebury	7
Middlefield	2
Middletown	5
Milford	436
Monroe	194
Naugatuck	129
New Britain	7
New Canaan	6
New Fairfield	11
New Haven	131
New London	4
New Milford	9
New Preston	2
Newington	2
Newtown	29
Niantic	4
North Branford	6
North Haven	19
Northford	8
Norwalk	158
Oakville	6
Old Greenwich	5
Old Lyme	2
Orange	67
Oxford	75
Pawcatuck	2
Plainville	2
Plantsville	2
Prospect	6
Redding	2
Ridgefield	7
Riverside	2
Sandy Hook	17
Seymour	69
Shelton	432
Simsbury	1
South Windsor	6
Southbury	18
Southington	3
Southport	21
Stamford	109
Stratford	1131
Suffield	2
Thomaston	5
Torrington	12
Trumbull	654
Wallingford	28

Waterbury	86
Watertown	12
West Cornwall	2
West Hartford	13
West Haven	152
Weston	23
Westport	75
Wilton	20
Windsor	9
Winsted	2
Wolcott	2
Woodbridge	22
Woodbury	7
Wethersfield	2
South Glastonbury	1
Flushing	1
Portland	1

## **Bridgeport Vaccination Distribution by Zip codes**

Zip code	<b>Total Number of Vaccines</b>
06604	3410
06605	2563
06606	6610
06607	799
06608	2490
06610	3021

## **Summary:**

As of 11/29/21, the total vaccines administered by Bridgeport Health Department is 24,711.

As of 11/29/21, the total number of individuals vaccinated by Bridgeport Health Department is 13,327.

Total males that received at least one dose of COVID-19 vaccine is 10,998.

Total females that received at least one dose of COVID-19 vaccine is 13,653.

As of 11/29/21, the total vaccine dosages administered to the residents of Bridgeport by Bridgeport Health Department is 18,893.

Females continue to outpace their male counterpart in vaccination by about two thousand and five hundred doses.

Hispanics being the largest demographic in Bridgeport are leading the vaccination as expected.

The age group 50-59 years old is the highest in vaccination count closely followed by 60-69 years old age group.

The population of Bridgeport's median age is 34 years, but the vaccination distribution shows younger population lagging. Vaccination effort needs to be focused on young adults.

So far, only 23.79% of vaccine dosage has gone to African Americans while they represent 35% of Bridgeport population. While, Hispanics have received 41.91% of vaccine dosage and they represent 41% of the Bridgeport population. Similarly, Whites have received 27.47% of vaccine dosage and Whites comprise 20% of Bridgeport population.

According to CT DPH, Bridgeport's vaccination-initiated count is 91,039 which is 63.05%; fully vaccination count is 81,6 which is 56.56%.	65